PUBLIC SECONDARY SCHOOLS

PRIVATE

ELEMENTARY SCHOOLS

SPECIAL NEEDS SCHOOLS

STATISTICAL PUBLICATIONS

- Chiffres clés de l'Éducation nationale
- Enseignement secondaire général
- **Enseignement secondaire technique**
- Enseignement fondamental et Éducation différenciée
- Diplômes et certifications
- Coûts et financements du système scolaire luxembourgeois
- Décrochage scolaire au Luxembourg
- Taux de réussite scolaire

CONTACT

Ministère de l'Éducation nationale, de l'Enfance et de la Jeunesse

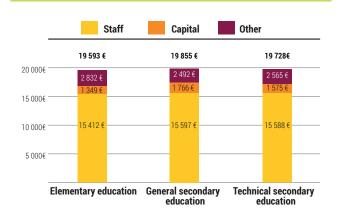
Service des statistiques et analyses

eduPôle Walferdange, Bâtiment B11 28 route de Diekirch L-7220 Walferdange Tel.: (+352) 247 85960, statistiques@men.lu web: statistiques.men.lu

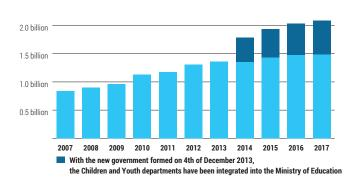
Publication date March 2018



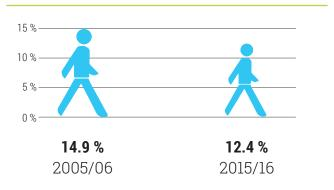
EXPENDITURE IN EURO PER PUPIL IN PUBLIC SCHOOLS - BUDGET YEAR 2015



BUDGET OF PUBLIC SCHOOLS IN EURO



PERCENTAGE OF EARLY SCHOOL LEAVERS IN PUBLIC SCHOOLS



TEACHERS IN PUBLIC SCHOOLS

ELEMENTARY EDUCATION





Men: 1 065

Women: 4 650

SECONDARY EDUCATION



Men: 2 122

Women: 2 382

TRENDS IN THE NUMBER OF TEACHERS IN PUBLIC SCHOOLS

ELEMENTARY EDUCATION



4 445 2006/07

5 715 2016/17

SECONDARY EDUCATION



3 755

2006/07

4 504 2016/17

LUXEMBOURGISH EDUCATION **SYSTEM KEY FIGURES**

SCHOOL YEAR 2016/2017

101 524

PUPILS

NATIONAL CURRICULUM

SPECIAL NEEDS **EDUCATION**

EDUCATION

INTERNATIONAL CURRICULUM

ELEMENTARY **EDUCATION**

EDUCATION





PUPILS IN PUBLIC, PRIVATE AND INTERNATIONAL SCHOOLS

LUXEMBOURGISH EDUCATION SYSTEM – NATIONAL CURRICULUM Higher education Higher technical studies CURRICULUM Higher education and university studies (through preparatory courses) Higher technician certificate NATIONAL INTERNATIONAL Higher technician certificate Master craftman's diploma Master craftman's diploma Total secondary education 39 171 6 850 **Total general secondary** 11 950 6 576 education **Technical** Vocational Vocational **Upper secondary** Secondary school Technician's 6 584 3104 secondary school aptitude diploma capacity certificate general education leaving diploma diploma leaving diploma ES DT Lower secondary **EST** DAP CCP 5 366 3 472 general education education **Total technical secondary** 27 221 274 education General **Upper secondary vocational education Technical regime** 7 039 192 7 secondary education 19 Secondary Technician's regime 3 508 18 6 584 7 039 3 508 9 **Vocational regime DAP** 3 446 43 3 446 468 17 Upper secondary Technical Technician's 16 Basic professional general education regime regime Vocational regime **Vocational regime CCP** 468 10th - 13th 15 10th - 14th* 10th - 12th training 10th - 12th Lower level of technical 12 760 39 secondary education Compulsory schooling 5 366 Lower secondary technical education Lower secondary 12 760 13 Total elementary education 48 319 6 309 general education 12 7th - 5th **Primary eduation** *14th only for qualifications for careers in social services 32 931 4 521 **Pre-primary education** 11 008 1 553 11 Early childhood education 4 380 235 10 Elementarary education 48 319 9 Total special needs education 875 32, 931 Cycle 2-4: Primary education 13 159 88 365 Total number of pupils 6 101 524 5 11 008 Cycle 1: Pre-primary education 4 4 380

3


NATIONALITIES (NATIONAL CURRICULUM)

LUXEMBOURGERS FOREIGN PUPILS GENERAL SECONDARY PRE-PRIMARY **EDUCATION EDUCATION** 45.5% 20.1% **PRIMARY** TECHNICAL SECONDARY **EDUCATION EDUCATION** 46.2%

MOTHER TONGUE (NATIONAL CURRICULUM)

 OTHER LANGUAGES LUXEMBOURGISH **ELEMENTARY SECONDARY EDUCATION EDUCATION** 2006/07 2006/07 47.7% 2016/17 2016/17

DIPLOMAS AND CERTIFICATES ISSUED IN 2016/17



Cycle 1: Early childhood education (optional)



24.6%



780

14.4%



Vocational

aptitude

diploma

832

15.4%



Vocational capacity certificate

International diploma

150 834 15.4%